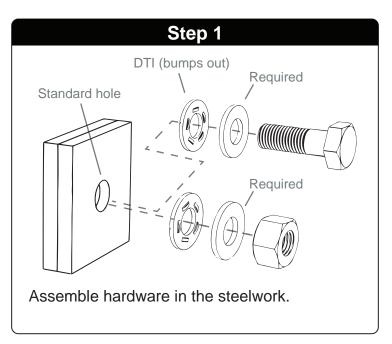
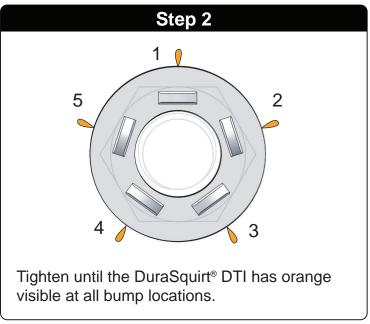
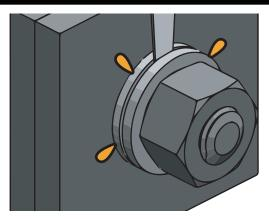


Testing





Step 3

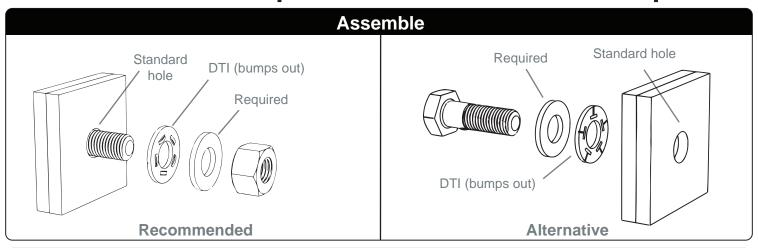


Completely flat is acceptable after orange fully emits at bump locations.

The visual inspection method is now confirmed for use in the steelwork.

Confirm the gap is smaller than the calibrated gap provided by Applied Bolting Technology.

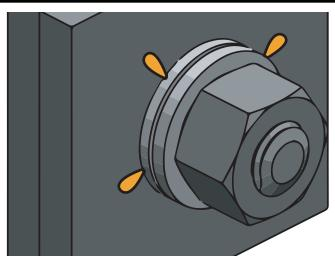
DuraSquirt® DTI Installation and Inspection



Snug

Bring the steelwork together before orange is visible at all bump locations.





Tighten until the DuraSquirt® DTI has orange visible at all bump locations.

Inspect

Verfiy Durasquirt® DTI has orange visible at all bump locations.

If it's not easy call us! We want you hanging iron.

(802) 460-3100 or appliedbolting.com

Check the website for bolting resources; Including test forms.

Videos, and Tips



Scan for support